### MSZ-GS30NA & MUZ-GS30NA 30,000 BTU/H WALL-MOUNTED INDOOR UNIT 30,000 BTU/H HEAT PUMP OUTDOOR UNIT



Job Name:	
System Reference:	Date:



Indoor Unit MSZ-GS30NA

Outdoor Unit MUZ-GS30NA

#### INDOOR UNIT FEATURES

- · Dual Barrier Coating
- · Slim wall-mounted indoor units provide zone comfort control
- · The outdoor unit powers the indoor unit, and should a power outage occur, the system is automatically restarted when power returns
- · Multiple fan speed options: Low, Medium, High, Super High
- · Multiple control options available:
  - Hand-held Remote Controller (provided with unit)
  - o kumo cloud® smart device app for remote access
  - o Third-party interface options
  - o Wired or wireless controllers
- · Hot-Start Technology: no cold air rush at equipment startup or when restarting after defrost cycle
- · Powerful Operation: quickly cools or heats the room by automatically adjusting fan speed and set temperature for 15 minutes
- Smart Set: recalls a preferred preset temperature setting at the touch of a button
- · Wide Vane mode provides 150° of airflow

\*Auto and Powerful modes available in addition to the four fan speeds

#### **OUTDOOR UNIT FEATURES**

- Dual Barrier Coating
- · Slim wall-mounted indoor units provide zone comfort control
- · The outdoor unit powers the indoor unit, and should a power outage occur, the system is automatically restarted when power returns
- · Multiple fan speed options: Low, Medium, High, Super High
- · Multiple control options available:
  - o Hand-held Remote Controller (provided with unit)
  - o kumo cloud® smart device app for remote access
  - o Third-party interface options
  - o Wired or wireless controllers
- · Hot-Start Technology: no cold air rush at equipment startup or when restarting after defrost cycle
- Powerful Operation: quickly cools or heats the room by automatically adjusting fan speed and set temperature for 15 minutes
- · Smart Set: recalls a preferred preset temperature setting at the touch of a button
- Wide Vane mode provides 150° of airflow
- \*Auto and Powerful modes available in addition to the four fan speeds

### SPECIFICATIONS: MSZ-GS30NA & MUZ-GS30NA

	Maximum Capacity	BTU/H	30,700
Cooling at 95°F1	Rated Capacity	BTU/H	30,600
	Minimum Capacity	BTU/H	10,300
	Maximum Power Input	W	3,320
	Rated Power Input	W	3,320
	Moisture Removal	Pints/h	7.8
	Sensible Heat Factor	1 1116311	0.72
	Power Factor [208V / 230V]	%	98.0 / 98.0
Heating at 47°F <sup>2</sup>	Maximum Capacity	BTU/H	34,000
	Rated Capacity	BTU/H	32,600
	Minimum Capacity	BTU/H	9.800
	Maximum Power Input	W	3,580
	Rated Power Input	W	3,340
	•	%	98.0 / 98.0
	Power Factor [208V / 230V]	BTU/H	20.800
	Maximum Capacity		-7
Heating at 17°F3	Rated Capacity	BTU/H	21,000
•	Maximum Power Input	W	2,600
	Rated Power Input	W	2,500
Heating at 5°F4	Maximum Capacity	BTU/H	18,800
-	Maximum Power Input	W	2,230
Heating at -4°F <sup>5</sup>	Maximum Capacity	BTU/H	14,200
	SEER   SEER2		18.1
	EER1   EER21		9.25
	HSPF [IV]   HSPF2 [IV]		9.6
Efficiency	COP at 47°F2		2.86
	COP at 17°F at Maximum Capacity <sup>3</sup>		2.34
	COP at 5°F at Maximum Capacity <sup>4</sup>		2.47
	ENERGY STAR® Certified		No
	Voltage, Phase, Frequency		208/230, 1, 60
	Guaranteed Voltage Range	V AC	187 - 253
	Voltage: Indoor - Outdoor, S1-S2	V AC	208/230
	Voltage: Indoor - Outdoor, S2-S3	V DC	24
Electrical	Short-circuit Current Rating [SCCR]	kA	5
	Recommended Fuse/Breaker Size (Oudoor)	A	20
	Recommended Wire Size [Indoor - Outdoor]	AWG	14
	Power Supply	<u> </u>	Indoor unit is powered by the outdoor unit
	MCA	A	1.0
	Fan Motor Full Load Amperage	A	0.76
	Fan Motor Type		DC Motor
	Airflow Rate at Cooling, Dry	CFM	374–602–699–915
	Airflow Rate at Cooling, Wet	CFM	374–602–699–915
	Airflow Rate at Heating, Dry	CFM	374–602–699–803
	Sound Pressure Level [Cooling]	dB[A]	32–42–49–53
Indoor Unit	Sound Pressure Level [Heating]	dB[A]	34–42–49–50
macor Offic	Drain Pipe Size	In. [mm]	5/8 [15.88]
	•	iii. [iiiiii]	Dual Barrier Coating
	Coating on Heat Exchanger  External Finish Color		Munsell 1.0Y 9.2/0.2 White
		Wy Dy Hill In Imma	
	Unit Dimensions	W x D x H: In. [mm]	46-1/16 x 11-5/8 x 14-3/8 [1,170 x 295 x 365]
	Package Dimensions	W x D x H: In. [mm]	51 x 18-1/2 x 14-1/4 [1,300 x 470 x 360]
	Unit Weight	Lbs. [kg]	45 [20]
	Package Weight	Lbs. [kg]	51 [22.9]
Indoor Unit Operating Temperature	Cooling Intake Air Temp [Maximum / Minimum]*	°F	90 DB, 73 WB / 67 DB, 57 WB
Range	Heating Intake Air Temp [Maximum / Minimum]	°F	80 DB / 70 DB

NOTES: AHRI Rated Conditions (Rated data is determined at a fixed compressor speed)

 ¹Cooling (Indoor // Outdoor)
 °F

 ²Heating at 47°F (Indoor // Outdoor)
 °F

 ³Heating at 17°F (Indoor // Outdoor)
 °F

80 DB, 67 WB // 95 DB, 75 WB 70 DB, 60 WB // 47 DB, 43 WB 70 DB, 60 WB // 17 DB, 15 WB

Conditions

<sup>4</sup>Heating at 5°F (Indoor // Outdoor) <sup>5</sup>Heating at -4°F (Indoor // Outdoor)

70 DB, 60 WB // 5 DB, 4 WB 70 DB, 60 WB // -4 DB, -5 WB

<sup>\*</sup>Indoor/Outdoor Unit Operating Temperature Range (Cooling Air Temp [Maximum / Minimum]):

• Applications should be restricted to comfort cooling only; equipment cooling applications are not recommended for low ambient temperature conditions.

<sup>\*\*</sup>Outdoor Unit Operating Temperature Range (Cooling Thermal Lock-out / Re-start Temperatures; Heating Thermal Lock-out / Re-start Temperatures):

• System cuts out in heating mode to avoid thermistor error and automatically restarts at these temperatures.

### SPECIFICATIONS: MSZ-GS30NA & MUZ-GS30NA

	MCA	A	19.0
	MOCP	A	20
	Fan Motor Full Load Amperage	A	0.93
	Fan Motor Output	W	50
	Airflow Rate [Cooling / Heating]	CFM	1974 / 1950
	Refrigerant Control		LEV
	Defrost Method		Reverse Cycle
	Coating on Heat Exchanger		Blue Fin Coating
	Sound Pressure Level, Cooling <sup>1</sup>	dB(A)	55
Outdown Heit	Sound Pressure Level, Heating <sup>2</sup>	dB(A)	57
Outdoor Unit	Compressor Type		Twin Rotary
	Compressor Model		SNB220FQAM1T
	Compressor Rated Load Amps	A	13.8
	Compressor Locked Rotor Amps	A	17.3
	External Finish Color		Munsell 3Y 7.8/1/1
	Base Pan Heater		N/A
	Unit Dimensions	W x D x H: In. [mm]	33-1/16 x 13 x 34-5/8 [840 x 330 x 880]
	Package Dimensions	W x D x H: In. [mm]	38-3/4 x 16-3/4 x 39 [980 x 420 x 990]
	Unit Weight	Lbs. [kg]	121 [55.0]
	Package Weight	Lbs. [kg]	138 [62.5]
	Cooling Air Temp [Maximum / Minimum]*	°F	115 DB / 14 DB
Outdoor Unit Operating Temperature	Cooling Thermal Lock-out / Re-start Temperatures**	°F	-4 / 0
Range	Heating Air Temp [Maximum / Minimum]	°F	75 DB, 65 WB / -4 DB, -5 WB
	Heating Thermal Lock-out / Re-start Temperatures**	°F	-9 / -4
	Туре		R410A
Refrigerant	Maximum Charge Quantity	Lbs, oz	4.0, 16.0
Remgerant	Initial Charge Quantity	Ft. [m]	25.0 [7.5]
	Additional Refrigerant Charge Per Additional Piping Length	oz./Ft. [g/m]	.216 [20]
	Gas Pipe Size O.D. [Flared]	In.[mm]	5/8 [15.88]
Piping	Liquid Pipe Size O.D. [Flared]	In.[mm]	1/4 [6.35]
	Maximum Piping Length	Ft. [m]	100 [30]
	Maximum Height Difference	Ft. [m]	50 [15]
	Maximum Number of Bends		10

NOTES:

Conditions

AHRI Rated Conditions (Rated data is determined at a fixed compressor speed) ¹Cooling (Indoor // Outdoor) ²Heating at 47°F (Indoor // Outdoor) ³Heating at 17°F (Indoor // Outdoor)

80 DB, 67 WB // 95 DB, 75 WB 70 DB, 60 WB // 47 DB, 43 WB 70 DB, 60 WB // 17 DB, 15 WB

<sup>4</sup>Heating at 5°F (Indoor // Outdoor) <sup>5</sup>Heating at -4°F (Indoor // Outdoor)

70 DB, 60 WB // 5 DB, 4 WB 70 DB, 60 WB // -4 DB, -5 WB

<sup>\*</sup>Indoor/Outdoor Unit Operating Temperature Range (Cooling Air Temp [Maximum / Minimum]):

• Applications should be restricted to comfort cooling only; equipment cooling applications are not recommended for low ambient temperature conditions.

<sup>\*\*</sup>Outdoor Unit Operating Temperature Range (Cooling Thermal Lock-out / Re-start Temperatures; Heating Thermal Lock-out / Re-start Temperatures):

• System cuts out in heating mode to avoid thermistor error and automatically restarts at these temperatures.

# **INDOOR UNIT ACCESSORIES: MSZ-GS30NA**

	BACnet® and Modbus® Interface	
Control Interface		PAC-UKPRC001-CN-1
	IT Extender	PAC-WHS01IE-E
	kumo station® for kumo cloud®	PAC-WHS01HC-E
	System Control Interface	MAC-334IF-E
	Thermostat Interface	PAC-US445CN-1
	USNAP Adapter	PAC-WHS01UP-E
	Wireless Interface for kumo cloud®	PAC-USWHS002-WF-2
Remote Sensor	Wired Remote Sensor	M21EAA307
Comote ochisor	Wireless temperature and humitity sensor for kumo cloud®	PAC-USWHS003-TH-1
	Deluxe Wired MA Remote Controller <sup>†</sup>	PAR-40MAAU
Wired Remote Controller	Simple MA Remote Controller <sup>†</sup>	PAC-YT53CRAU-J
	Touch MA Controller <sup>†</sup>	PAR-CT01MAU-SB
	kumo touch™ RedLINK™ Wireless Controller	MHK2
Nireless Remote Controller	Lockdown bracket for remote controller	RCMKP1CB
	Blue Diamond (Advanced) Mini Condensate Pump w/ Reservoir & Sensor (208/230V) [recommended]	X87-721
	Blue Diamond (MegaBlue Advanced) Condensate Pump w/ Reservoir & Sensor	X87-835
	Blue Diamond Alarm Extension Cable—6.5 Ft.	C13-192
	Blue Diamond MultiTank — collection tank for use with multiple pumps	C21-014
Condensate	Blue Diamond Sensor Extension Cable — 15 Ft.	C13-103
	Drain Pan Level Sensor/Control	SS610E
	Refco Condensate Pump (100-240 VAC)	GOBI-II
	Refco Condensate Pump (100-240 VAC) up to 120,000 BTU/H	COMBI
	Sauermann Condensate Pump	SI30-230
2: 10 ::1	(30A/600V/UL) [fits 2" X 4" utility box] - Black	TAZ-MS303
Disconnect Switch	(30A/600V/UL) [fits 2" X 4" utility box] - White	TAZ-MS303W
	100' x 1/4" x 100' x 5/8" Lineset (Twin-Tube Insulation)	MLS145812T-100
Lineset	15' x 1/4" x 15' x 5/8" Lineset (Twin-Tube Insulation)	MLS145812T-15
	30' x 1/4" x 30' x 5/8" Lineset (Twin-Tube Insulation)	MLS145812T-30
	50' x 1/4" x 50' x 5/8" Lineset (Twin-Tube Insulation)	MLS145812T-50
	65' x 1/4" x 65' x 5/8" Lineset (Twin-Tube Insulation)	MLS145812T-65

NOTES:

'Requires MAC-334IF-E

• M-Series EZ FIT® Recessed Ceiling Cassette, Floor-mount and Wall-mount Allows indoor units to connect to an MA Controller:

Deluxe MA Remote Controller

Simple MA Controller

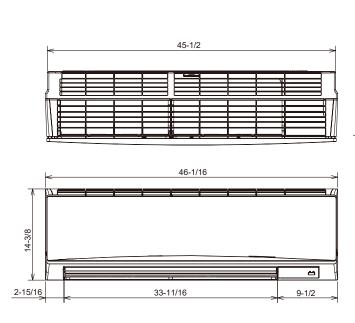
Touch MA Controller

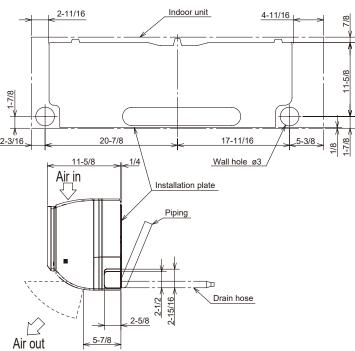
# **OUTDOOR UNIT ACCESSORIES: MUZ-GS30NA**

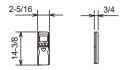
Air Outlet Guide	Air Outlet Guide	MAC-890SG-E
Control/Service Tool	M- & P-Series Maintenance Tool Cable Set	M21EC0397
	USB/UART Conversion Cable (Required for all laptop connection)	M21EC1397
Drain Socket	Drain Socket	MAC-871DS
Hail Guards	Hail Guard	HG-A7
Mini-Split Wire	14 Gauge, 4 wire MiniSplit Cable—250 ft. roll	SW144-250
	14 Gauge, 4 wire MiniSplit Cable—50 ft. roll	SW144-50
	16 Gauge, 4 wire MiniSplit Cable—250 ft. roll	SW164-250
	16 Gauge, 4 wire MiniSplit Cable—50 ft. roll	SW164-50
Mounting Pad	Condensing Unit Mounting Pad: 16" x 36" x 3"	ULTRILITE1
	Outdoor Unit 3-1/4 inch Mounting Base (Pair) - Plastic	DSD-400P
Stand	18" Single Fan Stand	QSMS1801M
	24" Single Fan Stand	QSMS2401M
	Condenser Wall Bracket	QSWB2000M-1
	Condenser Wall Bracket - Stainless Steel Finish	QSWBSS
	Outdoor Unit Stand — 12" High	QSMS1201M

# **INDOOR UNIT DIMENSIONS: MSZ-GS30NA**

Unit: inch

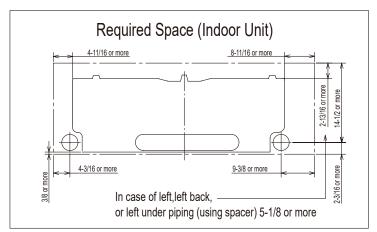






Wireless remote controller

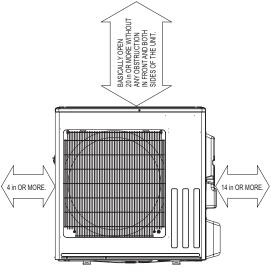
	PIPING	INSULATION
LIQUID LINE	∮3/8 - 19-11/16 (FLARED CONNECTION ∮1/4)	
GAS LINE		
DRAIN HOSE	INSULATION Ø1-1/8 CONNECTED PAR	T ø5/8 O.D

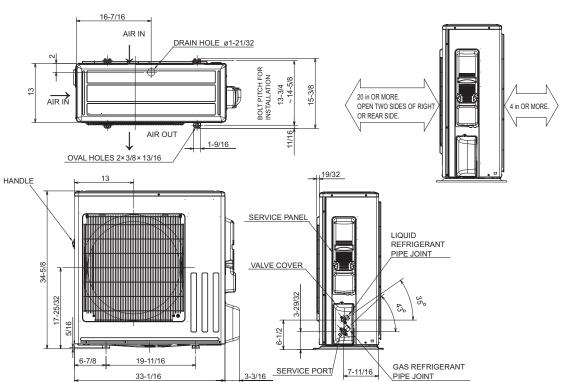


# **OUTDOOR UNIT DIMENSIONS: MUZ-GS30NA**

Unit: inch

#### REQUIRED SPACE





REFRIGERANT PPE FLARED Ø6.35 (1/4")
PIPE JOINT GAS REFRIGERANT PPE FLARED Ø15.88 (5/8")

1340 Satellite Boulevard Suwanee, GA 30024 Toll Free: 800-433-4822 www.mehvac.com



